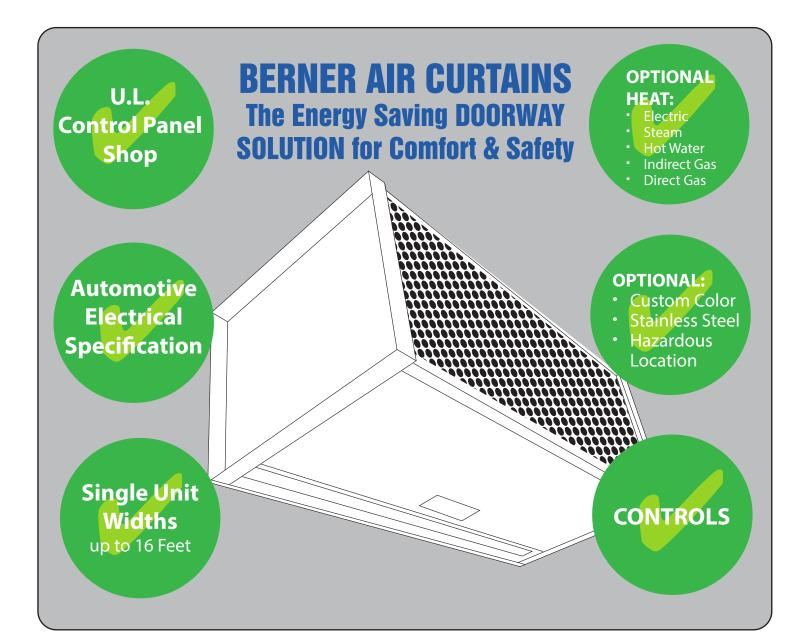


## **BERNER AIR CURTAINS** for Automotive Manufacturing

**Protect Indoor Air Temperatures when the Doors are Open** 





# **BERNER INDUSTRIAL AIR CURTAINS**

**Durable, All Welded Construction** 

Engineered to perform, built to last Ships fully assembled Simple to install, operate and maintain FLEXIBLE - Built to your requirements **EMPLOYEE COMFORT - Provide both air curtain protection** & extra heat at the door





#### INDUSTRIAL **Direct Drive 12**



#### Model# IDC12 Protection up to 12'

- 1/2 hp single speed motor(s) direct drive (Optional: three-speed)
- Gray powder coated exterior with mill aluminum screen and access panels
- Wall & Top Mounting

#### INDUSTRIAL **Direct Drive 14**



Model# IBC16

belt drive

Protection up to 16'

• Single speed T.E.F.C. motor -

#### Model# IDC14 Protection up to 14'

- 1 hp single speed motor(s) direct drive (Optional: two-speed)
- Gray powder coated exterior with mill aluminum screen and access panels
- Wall & Top Mounting





#### Model# IDC16 Protection up to 16'

- Single speed T.E.A.O. motor(s) direct drive
- exterior and removable lower section
- Top Mounting only



#### **INDUSTRIAL Belt Drive 20**



#### Model# IBC20 Protection up to 20'

- Single speed T.E.F.C. motor belt drive
- Gray powder-coated aluminized steel exterior and removable lower section
- Top Mounting only

## Gray powder-coated aluminized steel exterior and removable lower section Top Mounting only **INDUSTRIAL Belt Drive 30**

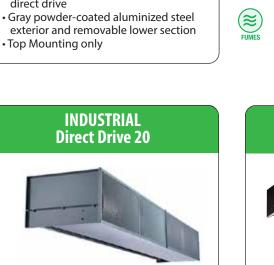
**INDUSTRIAL** 

**Belt Drive 16** 



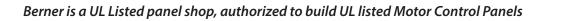
Model# IBC30 Protection up to 30' • Single speed T.E.F.C. motor -

- belt drive • Gray powder-coated aluminized steel
- exterior and removable lower section
- Top Mounting only



#### Model# IDC20 Protection up to 20'

- Single speed T.E.A.O. motor(s) direct drive
- Gray powder-coated aluminized steel exterior and removable lower section
- Top Mounting only



#### **HOW A BERNER AIR CURTAIN WORKS**









### **Activation Devices for Berner Air Curtains**



**Plunger Style Door Switch** 



**Roller Style Door Switch** 

Hand/Off/Auto Switch



**Magnetic Reed Door Switch** 

**Remote Selector Switch** 



**Heavy Duty Magnetic Reed Door Switch** 



**Motor Control Panel** 





Start/Stop Switch

www.berner.com 111 Progress Avenue New Castle, PA 16101 800-245-4455 724-658-3551

Saving Energy and Creating Healthy, Comfortable Environments

F-AUTO July, 2018 ©Copyright, 2018 Berner International Corporation

